

# Distribution Centers | Next Day Delivery Zones



### **New York Distribution Center**



12 Petra Lane, Suite 2 Albany, NY 12205

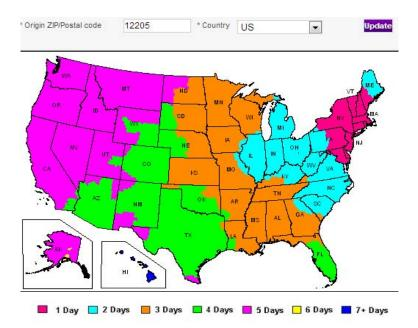


Bruce Terry 800-266-2222 ext. 5629 TerryB@HardyDiagnostics.com



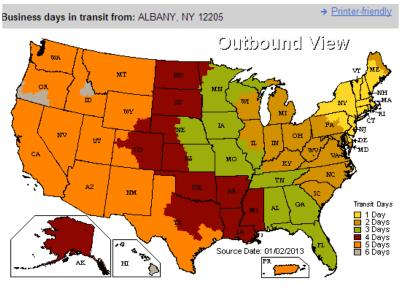
Cindy Green 800-266-2222 ext. 5627 GreenC@HardyDiagnostics.com





THIS MAP ILLUSTRATES SERVICE SCHEDULES IN BUSINESS DAYS AS OF JANUARY, 2013 FOR FEDEX GROUND SHIPMENTS. PLEASE NOTE. PACKAGES PICKED UP FROM A RESIDENCE MAY HAVE ONE ADDITIONAL TRANSIT DAY. FOR FASTER RETURNS PLEASE DROP OFF AT A STAFFED FEDEX LOCATION.







### North Carolina Distribution Center



100 Centerwest Ct., Suite B, Cary, North Carolina 27513



Lisa Goans 800-266-2222 ext. 5703 GoansL@HardyDiagnostics.com





THIS MAP ILLUSTRATES SERVICE SCHEDULES IN BUSINESS DAYS AS OF JANUARY, 2013 FOR FEDEX GROUND SHIPMENTS. PLEASE NOTE. PACKAGES PICKED UP FROM A RESIDENCE MAY HAVE ONE ADDITIONAL TRANSIT DAY. FOR FASTER RETURNS PLEASE DROP OFF AT A STAFFED FEDEX LOCATION.

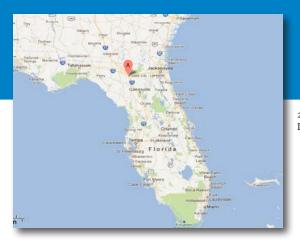




Service Map colors may vary due to a difference in hardware and software. This map is a general representation of UPS Ground transit times. For service availability and to calculate the delivery time for a package shipped between a specific origin and destination.



### FLORIDA DISTRIBUTION CENTER

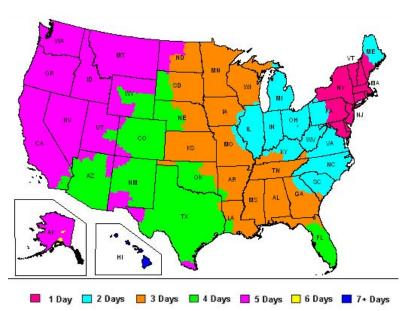


273 SW Morrell's Court, Suite 102 Lake City, FL 3224



Cheryl Meyer 800-266-2222 ext. 5717 MeyerC@HardyDiagnostics.com





THIS MAP ILLUSTRATES SERVICE SCHEDULES IN BUSINESS DAYS AS OF JANUARY, 2013 FOR FEDEX GROUND SHIPMENTS. PLEASE NOTE. PACKAGES PICKED UP FROM A RESIDENCE MAY HAVE ONE ADDITIONAL TRANSIT DAY. FOR FASTER RETURNS PLEASE DROP OFF AT A STAFFED FEDEX LOCATION.

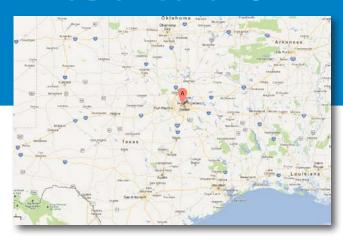




Service Map colors may vary due to a difference in hardware and software. This map is a general representation of UPS Ground transit times. For service availability and to calculate the delivery time for a package shipped between a specific origin and destination.



### Texas Distribution Center



2030 Century center Blvd #7 Irving TX 75062

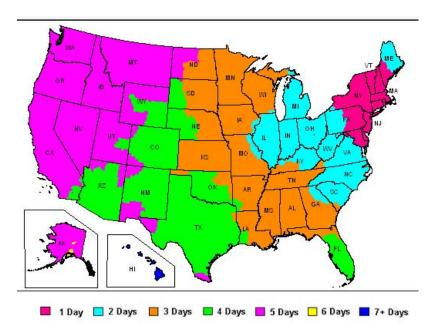


Kevin Webb 800-266-2222 ext. 5621 WebbK@HardyDiagnostics.com



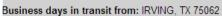
Jill Hilgenberg 800-266-2222 ext. 5704 HilgenbergJ@HardyDiagnostics.com



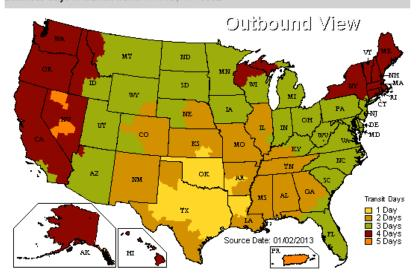


THIS MAP ILLUSTRATES SERVICE SCHEDULES IN BUSINESS DAYS AS OF JANUARY, 2013 FOR FEDEX GROUND SHIPMENTS. PLEASE NOTE. PACKAGES PICKED UP FROM A RESIDENCE MAY HAVE ONE ADDITIONAL TRANSIT DAY. FOR FASTER RETURNS PLEASE DROP OFF AT A STAFFED FEDEX LOCATION.



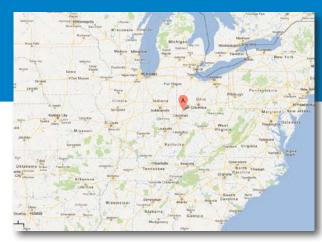


→ Printer-friendly





### **OHIO DISTRIBUTION CENTER**



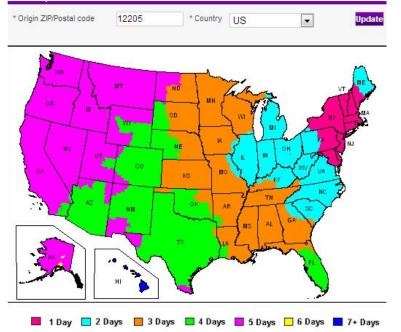
429 S PIONEER BLVD SPRINGBORO, OH 45066



800-266-2222 ext. 5624 ToddC@HardyDiagnostics.com TerryB@HardyDiagnostics.com

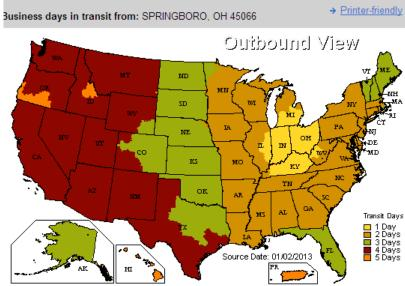


Mary Pohlman 800-266-2222 ext. 7022



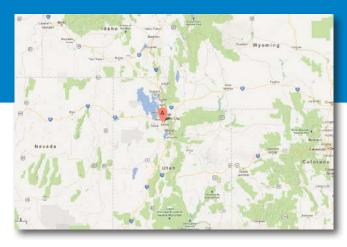
THIS MAP ILLUSTRATES SERVICE SCHEDULES IN BUSINESS DAYS AS OF JANUARY, 2013 FOR FEDEX GROUND SHIPMENTS. PLEASE NOTE. PACKAGES PICKED UP FROM A RESIDENCE MAY HAVE ONE ADDITIONAL TRANSIT DAY. FOR FASTER RETURNS PLEASE DROP OFF AT A STAFFED FEDEX LOCATION.







### **UTAH DISTRIBUTION CENTER**



8496 South Harrison, #108 Midvale, UT 84047



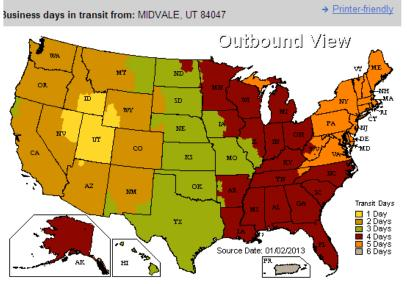
Kathy Steller 800-266-2222 ext. 5623 StellerK@HardyDiagnostics.com





Service Map colors may vary due to differences in hardware and software. This map is a general representation of UPS Ground transit times. For service availability and to calculate the delivery time for a package shipped between a specific origin and destination worldwide. Calculate Time & Cost.





SERVICE MAP COLORS MAY VARY DUE TO A DIFFERENCE IN HARDWARE AND SOFTWARE. THIS MAP IS A GENERAL REPRESENTATION OF UPS GROUND TRANSIT TIMES. FOR SERVICE AVAILABILITY AND TO CALCULATE THE DELIVERY TIME FOR A PACKAGE SHIPPED BETWEEN A SPECIFIC ORIGIN AND DESTINATION.

This map illustrates service schedules in business days as of January, 2013 for FEDEX Ground shipments. Please note. Packages picked up from a residence may have one additional transit day. For faster returns please drop off at a staffed FEDEX location.



### **ARIZONA DISTRIBUTION CENTER**

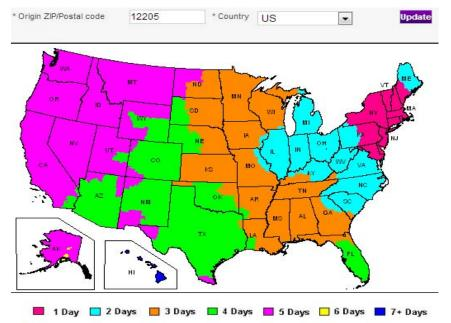


2541 North Arizona, Suite 1 Chandler, AZ 85225



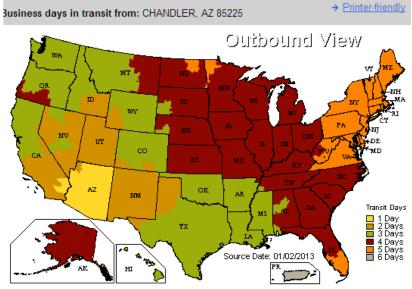
Kathy Steller 800-266-2222 ext. 5623 StellerK@HardyDiagnostics.com





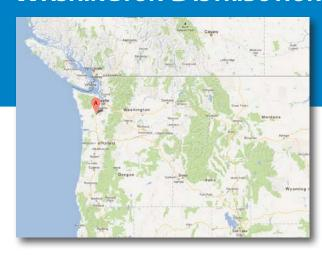
THIS MAP ILLUSTRATES SERVICE SCHEDULES IN BUSINESS DAYS AS OF JANUARY, 2013 FOR FEDEX GROUND SHIPMENTS. PLEASE NOTE. PACKAGES PICKED UP FROM A RESIDENCE MAY HAVE ONE ADDITIONAL TRANSIT DAY. FOR FASTER RETURNS PLEASE DROP OFF AT A STAFFED FEDEX LOCATION.







### Washington Distribution Center

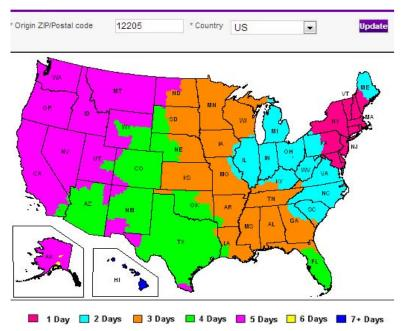


1930 Carpenter Road, Lacey, WA 98505



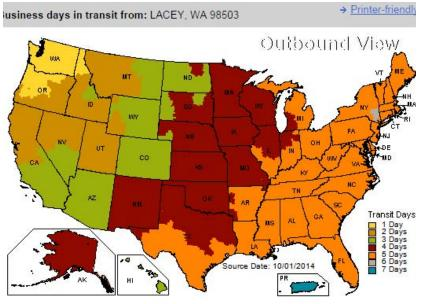
Chuck Williams 800-266-2222 ext. 5645 WilliamsC@HardyDiagnostics.com





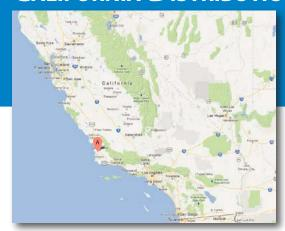
THIS MAP ILLUSTRATES SERVICE SCHEDULES IN BUSINESS DAYS AS OF JANUARY, 2013 FOR FEDEX GROUND SHIPMENTS. PLEASE NOTE. PACKAGES PICKED UP FROM A RESIDENCE MAY HAVE ONE ADDITIONAL TRANSIT DAY. FOR FASTER RETURNS PLEASE DROP OFF AT A STAFFED FEDEX LOCATION.







## CALIFORNIA DISTRIBUTION CENTER



1430 W McCoy Lane Santa Maria CA 93455



Lloyd Christiansen 800-266-2222 ext. 5619 ChristiansenL@HardyDiagnostics.com

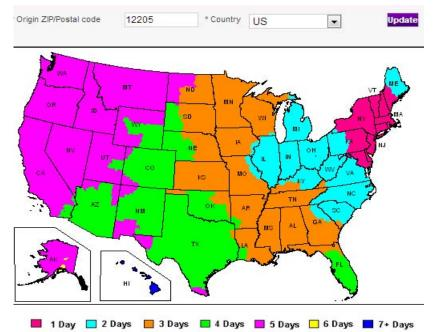


Billy Yee 800-266-2222 ext. 5652



800-266-2222 ext. 5625 





THIS MAP ILLUSTRATES SERVICE SCHEDULES IN BUSINESS DAYS AS OF JANUARY, 2013 FOR FEDEX GROUND SHIPMENTS. PLEASE NOTE. PACKAGES PICKED UP FROM A RESIDENCE MAY HAVE ONE ADDITIONAL TRANSIT DAY. FOR FASTER RETURNS PLEASE DROP OFF AT A STAFFED FEDEX LOCATION.





SERVICE MAP COLORS MAY VARY DUE TO A DIFFERENCE IN HARDWARE AND SOFTWARE. THIS MAP IS A GENERAL REPRESENTATION OF UPS GROUND TRANSIT TIMES. FOR SERVICE AVAILABILITY AND TO CALCULATE THE DELIVERY TIME FOR A PACKAGE SHIPPED BETWEEN A SPECIFIC ORIGIN AND DESTINATION.



### FedEx Ground® Service Maps

View the map of transit times from the origin ZIP/Postal code.



